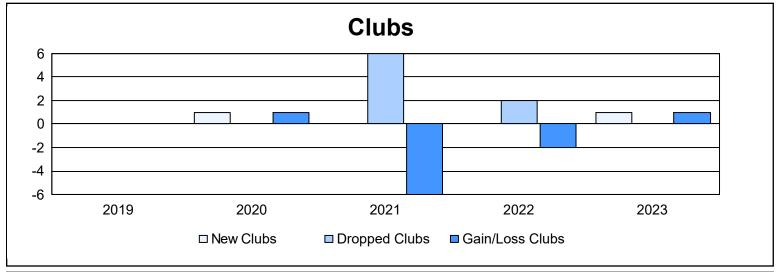
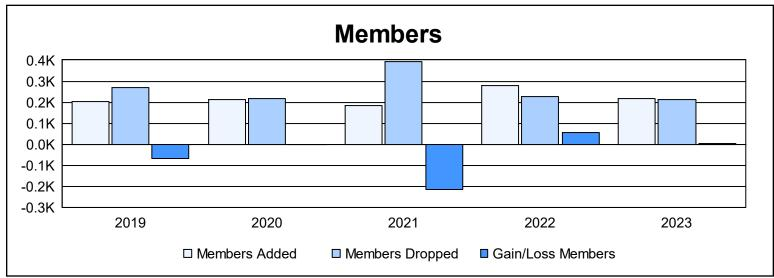
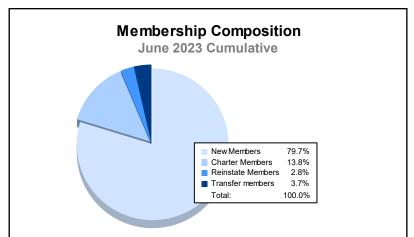
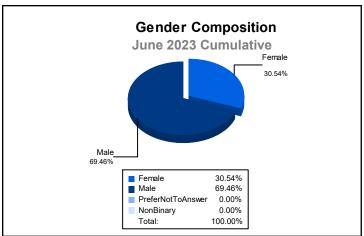
District 5M 8 As of June 2023 Cumulative

Year	New Clubs	Dropped Clubs	Gain/ Loss Clubs	New Members	Charter Members	Reinstate Members	Transfer Members	Total Member Added	Total Members Dropped	Gain/ Loss Members
2018-2019	0	0	0	185	0	6	10	201	267	-66
2019-2020	1	0	1	184	21	3	6	214	217	-3
2020-2021	0	6	-6	164	3	8	7	182	395	-213
2021-2022	0	2	-2	260	4	10	6	280	226	54
2022-2023	1	0	1	173	30	6	8	217	214	3
Average	0	2	-1	193	12	7	7	219	264	-45









MBR0065 Page 2 of 2 3/6/2024 2:30:38PM